CIT304YM 30-INCH INDUCTION COOKTOP









ALSO AVAILABLE:

CIT304YB - Black Glass, Frameless

FEATURES & BENEFITS

- Silver mirrored finish creates a stunning and unique design statement for the contemporary kitchen
 - Powerful 3,700 W, 11" element for larger pots and pans
 - PowerBoost® feature increases element power by up to 50%, saving time to heat up pots or cook large quantities
 - Residual heat indicator shows what cooking zones are still
 - Illuminated touch controls with 17 power settings is highly precise and allows for easy cleaning

ACCESSORIES (OPTIONAL)



CHEFSPAN08 10" Stainless Steel Pan

GENERAL PROPERTIES		
Controls	Touch Controls	
ELEMENT PERFORMANCE		
Power of Front Left Heating Element	1,400 W	
Power of Front Left Heating Element (In Boost)	2,200 W	
Power of Back Left Heating Element	2,200 W	
Power of Back Left Heating Element (In Boost)	3,700 W	
Power of Center Heating Element	N/A	
Power of Center Heating Element (In Boost)	N/A	
Power of Front Right Heating Element	1,400 W	
Power of Front Right Heating Element (In Boost)	2,200 W	
Power of Back Right Heating Element	2,600 W	
Power of Back Right Heating Element (In Boost)	3,700 W	
Burners With Booster	All 4	
ELEMENT SIZE		
Dimension of Front Left Heating Element	6"	
Dimension of Back Left Heating Element	9"	
Dimension of Center Heating Element	N/A	
Dimension of Back Right Heating Element	11"	
Dimension of Front Right Heating Element	6"	
TECHNICAL DETAILS		
Watts (W)	7,200 W	
Circuit Breaker (A)	30 A	
Volts (V)	208 / 240 V	
Frequency (Hz)	50 / 60 Hz	
Plug Type	No Plug	
Conduit	39" Flexible 3-Wire	
Energy Source	Electric	
DIMENSIONS & WEIGHT		
Overall Appliance Dimensions (HxWxD) (in)	1/4"+4" x 31" x 21 1/4"	
Required Cutout Size (HxWxD) (in)	4" x 28 3/4 " x 19 7/8 "	
Minimum Distance From Counter Front (in)	2 1/2"	
Minimum Distance From Rear Wall (in)	2 3/8"	
Net Weight (lbs)	41 lbs	
WARRANTY		
Limited Warranty, Entire Appliance, Parts and Labor	2 Year	

†To be fully ADA compliant, these units must be installed according to ADA guidelines. Please check current ADA requirements for guidance on installation



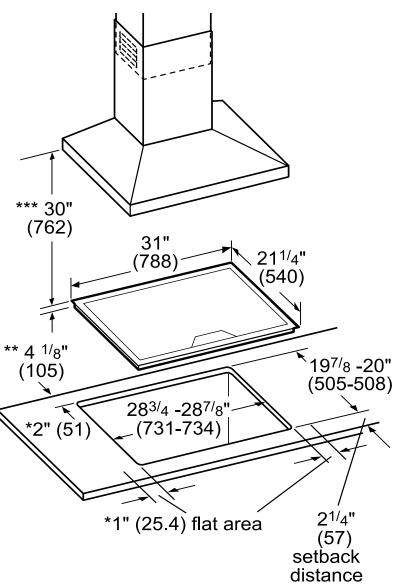
Page 1 of 3 3 / 23

CIT304YM 30-INCH INDUCTION COOKTOP



MASTERPIECE® SERIES, SILVER MIRRORED FINISH, FRAMELESS

30-INCH COOKTOP AND CUTOUT DIMENSIONS



- * Minimum distance from cutout to the wall
- ** Installed depth includes 1" (26 mm) needed air gap
- *** Minimum distance between the cooktop surface and lower edge of exhaust hood

measurements in inches (mm in brackets)

NOTE: The work surface should be horizontal and level. The stability of the countertop should be confirmed even after making the cutout.

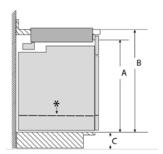
Page 2 of 3 3 / 23

CIT304YM 30-INCH INDUCTION COOKTOP





INSTALLATION ABOVE A THERMADOR WALL OVEN

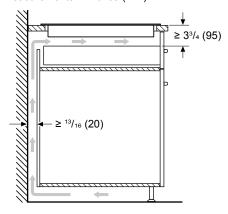


Product Type	A Inches (mm)	B min. Inches (mm)	C max. Inches (mm)
Conventional Oven	28 1/4 (718)	31 1/4 (794) min.	4 3/4 (121)
Steam Oven	25 1/16 (636)	28 1/16 (713)	7 15/16 (202)
Steam Oven with 4" Storage Drawer*	28 1/4 (718)	31 1/4 (794) min.	4 3/4 (121)
Microwave / Speed Oven	19 1/4 (488)	24 (609) min.	12" (306)
Microwave / Speed Oven with Warming drawer*	28 1/4 (718)	31 1/4 (794) min.	4 3/4 (121)

When installing an oven or oven with a drawer in combination with a cooktop, a minimum distance between the cabinet floor and countertop (B) is required. Reference the table for dimensions. Refer to the oven installation guide for all other measurements.

VENTILATION CLEARANCE REQUIREMENTS

Measurements in inches (mm)



These warranties give you specific legal rights and you may have other rights that vary from state to state. Limited warranty from date of delivery. For complete warranty details, refer to your Use & Care manual, or ask your dealer.

Specifications are for planning purposes only. Refer to installation instructions and consult your countertop supplier prior to making counter opening. Consult with a heating and ventilation engineer for your specific ventilation requirements. For the most detailed information, refer to installation instructions accompanying product or write to Thermador indicating the model number. Specifications are correct at time of printing. Thermador reserves the right to change product specifications or design without notice. Some models are certified for use in Canada. Thermador is not responsible for products that are transported from the U.S. for use in Canada.

1 800 735 4328 | USA THERMADOR.COM | CANADA THERMADOR.CA | ©2023 BSH HOME APPLIANCES CORPORATION. ALL RIGHTS RESERVED.

Page 3 of 3 3 / 23